
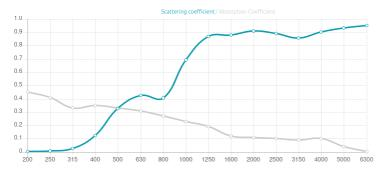
Douro Doble W - Diffuser

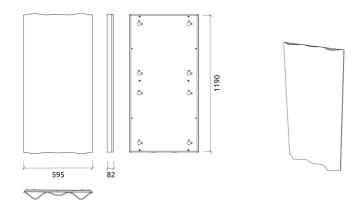
Wooden Geometric Diffuser




Performance



Technical Information





Features

Type: 1D - Geometric Diffuser Schroeder Optimised curve.

Scattering range: 400 Hz to 5000 Hz

Available Fire Rate: FG | Furniture Grade

Materials:

- Natural wood veneer | Lacquered HMDF
- HMDF and plywood structure

Integrated Fixing System

Dimensions:

FG - LW | 595x1190x82mm | 5.88 Kg FG - NW | 595x1190x82mm | 5.88 Kg



Douro Doble W - Diffuser

Wooden Geometric Diffuser

Douro is a geometric diffuser, designed to scatter and diffuse mid-high frequencies. The solid construction of the unit limits the energy lost to absorption, helping you create a balances, homogenous sound field.

The Wave shaped pattern guarantees a uniform diffusion pattern. Scattering begins at 400 Hz and offers effective and even diffusion up to 5000 Hz. Douro is available in two sizes, in a selection of premium wood and lacquered finishes.

 $Douro \ can \ be \ used \ on \ walls \ and \ ceilings, \ and \ can \ be \ mounted \ in \ any \ orientation, \ according \ to \ the \ diffusion \ pattern \ you \ need.$

Product finishes

(FG - LW) Lacquered Wood Finishes



FG | (L01) Blanc



FG | (L02) No



FG | (L03) Rouge



FG | (L05) Silver



FG | (L06) Noir Vintage



FG | (L07) Graphite Black



FG | (L08) Rose Gold



FG | (L09) Classic Gold



FG | (L10) Bronze

(FG - NW) Natural Wood Finishes







FG | (W02) Marron



FG | (W03) Wenge

Purpose

- Improving low frequency response
- Flutter echo control
- Specular reflection control
- Enlarging sweet spot

Recommended for

- Hi-Fi Listening Room
- Media Room
- Home Cinema

Fixing Systems

Wall & Ceiling



+ FixArt - Tub

